


pistribute the clues ground the school before you go on your hunt.


read the kids each clue and have them guess where they are supposed to look (there are small graphic clues in the top corner to help them if they need extra help©


while you are on your hunt, have someone place the card that says "You found me" in Your room along with the treats. When I do this activity, I bake a large, decorated gingerbread man(He's the one we have been chasing) and enough small gingerbread men for each student. They will then get to decorate their own g-man. (But, You could leave any kind of treat You'd like at the end©)


Have fun!!!!!






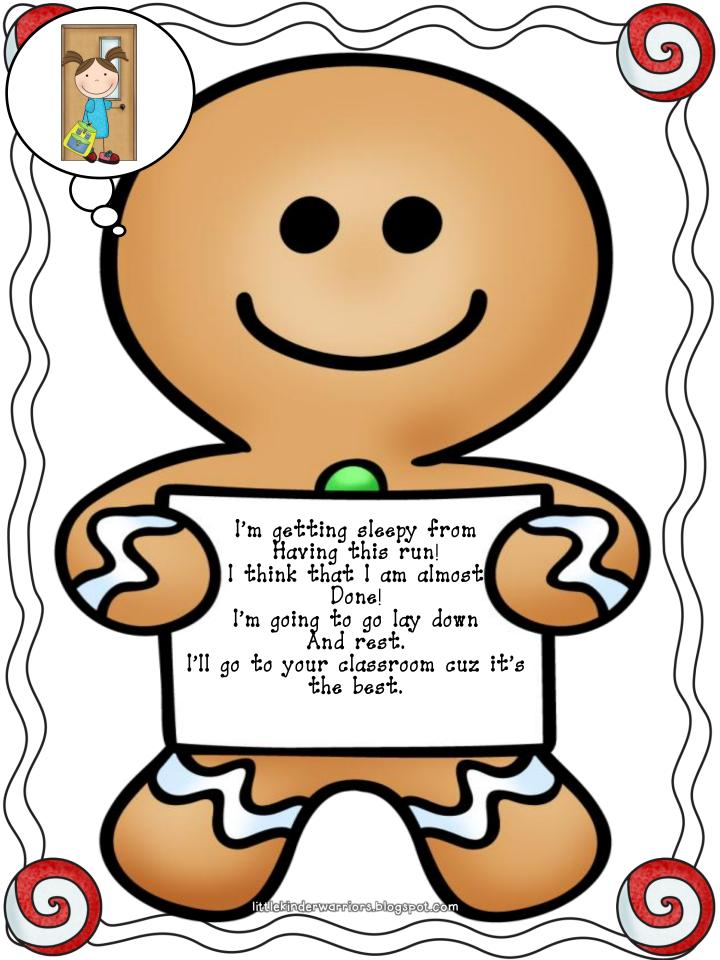












You found me!!
Here's your
treatLucky You!!
You did a
great job
great job
following my
clues!

Enjoy





Thanks again for downloading this pack! I hope you are pleased with the items I've included in this packet. If you like what you see, I would appreciate if you would leave me positive feedback at TpT! If not, please contact me first, so I may remedy the situation. Please come visit and follow my blog: <a href="http://littlekinderwarriors.blogspot.com/">http://littlekinderwarriors.blogspot.com/</a> for additional ideas and teaching freebies! You can also follow me on facebook and TpT and be notified when I post new items.

Thanks again and enjoy. Love, Katie







