

# The Gingerbread Man




LoveTwoTeach


Directions: Color the gingerbread men to create a pattern. What type of pattern did you make? Color, cut, and glue them in order to make your pattern.




COLOR AND CUT OUT YOUR OWN GINGERBREAD MAN.




#### I See Gingerbread Men




Ву:




I see \_\_\_ gingerbread man




I see \_\_\_\_\_ gingerbread men




I see \_\_\_\_\_ gingenbread men





I see \_\_\_\_\_ gingerbread men





I see \_\_\_\_\_ gingerbread men











Name:

#### Addition Facts

Cut out the Gingerbread Man to help you find the answers!

$$3 + 3 =$$

$$6 + 2 =$$

$$2 + 2 =$$

$$5 + 5 =$$

$$| + 3 =$$

$$5 + 4 =$$

$$8 + 2 =$$

$$4 + 2 =$$


$$7 + 3 =$$

$$9 + 1 =$$

$$2 + 5 =$$

$$4 + 3 =$$

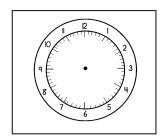
$$2 + 1 =$$



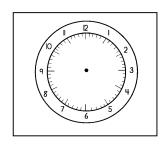
Name: \_\_\_\_\_

DATE:

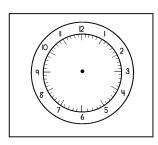
#### DRAW THE HANDS ON THE CLOCK TO MATCH THE TIME.



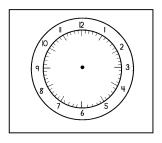
2:00



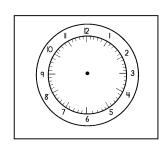
3:00



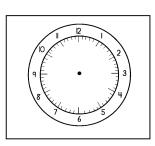
8:00



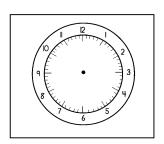
9:00



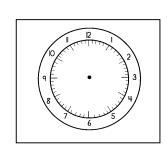
12:00




4:00




3:00




7:00




CUT OUT THE CHARACTERS FROM THE GINGERBREAD MAN AND GLUE THEM ON POPSCICLE STICKS. READ THE STORY AND ACT IT OUT USING THE PUPPETS.




### I Can Make a Gingerbread Man




By: \_\_\_\_\_



### I can mix the batter.



I concut the cookies.




## I can decorate my cookie.




Run gingerbread man!


#### I Can Make a Gingerbread Man




Ву:



I can mix the batter.



I can cut the cookies.



I can decorate my cookie.



# Run gingerbread man!